

# **Results Presentation**

Q3 & YTD FY20













### **Disclaimer**

This presentation, except for the historical information, may contain statements, including the words or phrases such as 'expects, anticipates, intends, will, would, undertakes, aims, estimates, contemplates, seeks to, objective, goal, projects, should' and similar expressions or variations of these expressions or negatives of these terms indicating future performance or results, financial or otherwise of Rallis India Limited, its direct and indirect subsidiaries and its associates. Actual results might differ substantially or materially from those expressed or implied. Important factors that could make a difference to the Company's operations include, among others, economic conditions affecting demand / supply, price conditions in the domestic and overseas markets in which the Company operates, changes in Government policies and regulations, tax laws, and other statutes and incidental factors. You are urged to view all statements contained herein with caution.

Rallis India Limited does not undertake any obligation to update or revise forward look statements, whether as a result of new information, future events or otherwise.

# Rallis - Areas of Strength



Well entrenched connect with the Indian farmer

(Domestic business)

- Crop Protection
- Plant Growth Nutrients (PGN)
- Soil conditioners
- Seeds



### Chemistry

(International business)

- Partnering with global innovators
- Strong R&D & executional capabilities
- Environmentally adhering products

Proven capabilities make Rallis a Preferred Partner of Choice for Innovators

### **Domestic business**

**Leading Agrochemical Company** 

Presence across value chain: Seeds —— Soil conditioners — Crop Protection Chemicals-Plant growth nutrients

Market share: ~ 6% (Crop protection & PGN), ~3% (Seeds)

Strong & Healthy pipeline of sustainable products

Nation wide footprint – 3,670 dealers & 41500+ retailers



# International Business – Primed for growth

#### **Alliances**

Developing Technical for global Agro chemical splayers

#### **Key products**

- Pendimethalin: Used as a pre-emergence herbicide to control annual grasses and certain broad leaved weeds. Global market size: 413Mn USD
- Acephate: An organophosphate foliar and soil insecticide used primarily for control of aphids, leaf miners, caterpillars, sawflies, thrips, and spider mites. Global market size: 510Mn USD
- Hexaconazole: is a Broad-spectrum systemic triazole fungicide used for the control of many fungi particularly Ascomycetes and Basidiomycetes, used chiefly for the control of rice sheath blight in China, India, Vietnam and parts of East Asia. Global Market size: 149 Mn USD
- Metribuzin: herbicide used both pre- and post-emergence in crops including soy bean, potatoes, tomatoes and sugar cane. Global market size: 196 Mn USD
- Metalaxyl: an acylalanine fungicide used to control Pythium in a number of vegetable crops, and Phytophthora in peas, Global market size: 89 MnUSD Source: Kleffmann market research FY17-18

### **Contract Manufacturing**

- Manufacturing molecules for global chemical players
- Key products Poly Ether Ketone Ketone (PEKK) & Metconazole
- **Poly Ether Ketone Ketone (PEKK)**

Major supplier of PEKK for Solvay

- Polyetheretherketone (PEKK) is a high-performance, engineering thermoplastic characterized by an unusual combination of properties resistance to chemicals, wear, fatigue
- PEKK and its composites are widely automotive, used in aerospace. structural, high temperature electrical and biomedical applications

### **FACTS**

1<sup>st</sup> Indian company to introduce a new molecule in India

1<sup>st</sup> company to set up an R&D centre in the country

#### Metconazole

Fungicide supplied to Kureha Chemicals, a leader in speciality chemicals

Opportunity Size: Agrochemicals products worth US\$ 2.9 bn expected to go off patent between 2017 -20


### Seed business

Metahelix develops, produces and sells hybrid seeds including Paddy, Millet, Maize and Bt Cotton with main exposure (80-85%) to the Kharif season

Strong market position - among top 3 in Hybrid Paddy(3<sup>rd</sup>) & Hybrid Millet (2<sup>nd</sup>) and Maize (6<sup>th</sup>). With around a million packets sold, our Bt Cotton portfolio is fast growing

Farmer base of 3 Mn up from 1 Mn in FY15

Seasonal business – Q1 & Q2 accounting for 85% of revenues



# **Strategic Initiatives**

### **Domestic business:**

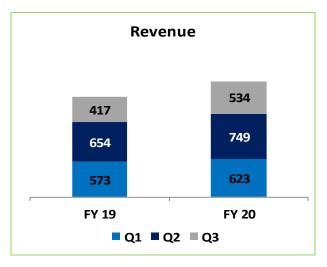
- Refresh distribution channel : Add distributors to enhance growth
- Revitalize channel policies
- Increase focus on new product launches
- Improve connect between distributors and Company

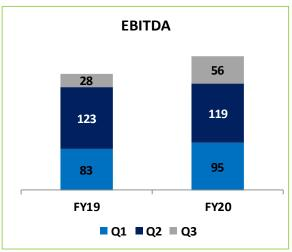
### **International business:**

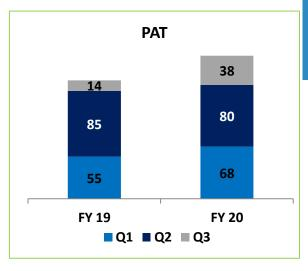
- Invest in capacity expansion
- Increase Registrations in International markets
- Expand foot prints in South East Asian countries and Africa



# Q3 FY20 - Performance Highlights: Consolidated







Overall growth of 28%.

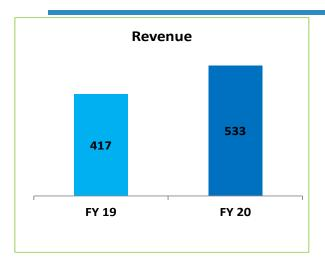
Majority growth coming from Volume growth across Domestic business and International Business

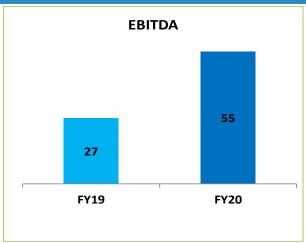
Seeds business registered a modest growth for the quarter largely coming from Paddy, Millet and Vegetable EBITDA for the quarter increased due to higher contribution coming through volume growth across businesses and reduction in raw material cost (net of unfavorable price var)

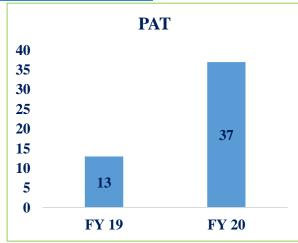
**Seeds:** Improved Gross margin due to product mix

Higher contribution through volume growth, part reversal of tax provision.

Rs crs







**Rallis:** Overall growth of 30%, majority growth coming through volume-Domestic across and International business.

**Seeds:** Major Growth in Paddy ,Bajra & Vegetable

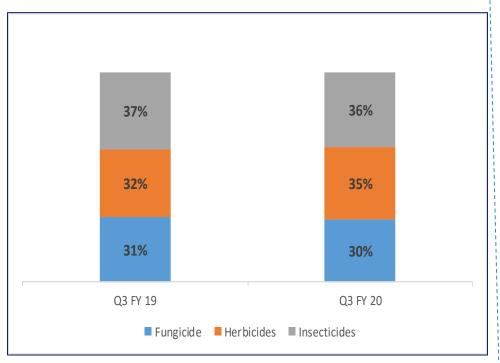
Rallis: EBITDA for the quarter increased due to higher contribution coming through volume growth across businesses and reduction in material (net of cost raw unfavorable price var )

**Seeds:** Product mix leading to margin improvement

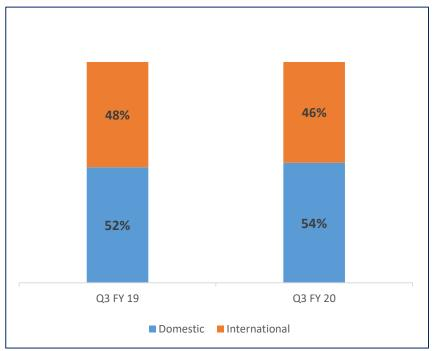
Higher volume growth leading to increased gross contribution coupled with Cost optimization and Tax provision reversal

# Revenue Split Q3

### **Category wise**



### **Geography wise**



#### Note:

Pl note that these revenue breakups are for Crop Protection only and are not directly reflective of Merged Entity financials

#### Note:

Geography breakup is for Rallis standalone only and are not directly reflective of the Merged Entity revenue.

(International business-YTD Share has gone up from 35% to 38%)



# Capex - Update

### Scaling up capacities of selective molecules -

- Setting up of Dahej chemical plant-Progress on track. Production expected to commence in FY 21.
- Metribuzin Phase II expansion of 500MTPA is expected to be commercialized by Feb, 2020

## **Operational Highlights**

• Rallis standalone Financials is drawn as per merged entity and accordingly previous year figures are restated In accordance with the guidance set out in Ind AS Transition Facilitation Group (ITFG) Clarification Bulletin 14 (Issue 4).

#### Strong Product pipeline –

- Introduced 2 products during the quarter in Crop Protection
- On track to launch 1 additional products during the fiscal (total new introductions in the year =7)
- Plan to introduce 11-12 new products over the next few years in Domestic market

#### Widening footprint -

• New trade terms accepted well by the partners; addition of 330 dealers during the 9M FY20 (SS/PD count at 9M end = 3730; retailer count ~ 41500)

#### **Operational efficiency -**

- Improved cash from Operations more than Rs 300 Cr CY as compared to PY
- Channel pipeline stocks stable



# **THANK YOU**













AGRI SERVICES